

## Happy Easter!

Here are some activities to do as you watch the Easter Sunday service with your family.

- 1. Believing Hands decoration. Follow the instructions on page. You'll need paper, scissors and a pencil.
- 2. **Colouring in.** Choose one of the colouring sheets, print it out and colour it in.
- 3. **Easter Memory Verse.** Follow the instructions and then get everyone involved learning John 20:29.
- 4. **Puzzles.** Choose from a wordsearch or a crossword and then complete the puzzle linked to today's bible story.

We'd love to see what you've been up to – why not ask a grown-up to help you post a picture on Facebook showing you and your crafty creations?



## Believing Hands

In John 20, Thomas said "Unless I see the nail marks in his hands and put my finger where the nails were, and put my hand into his side, I will not believe." Then a week later Jesus was standing in front of Thomas and said "Put your finger here; see my hands. Reach out your hand and put it into my side. Stop doubting and believe." Thomas realised it was true- Jesus is Alive and he really believed it now!


Make your own *"believing hands"* to remind everyone you believe that Jesus is alive!!!



You will need a piece of A4 paper, a pencil, some scissors and felt tips/coloured pencils if you want to decorate your hands.

 Fold the piece of paper in half (like you are making a greetings card)
Place one hand on the folded paper, making sure your thumb and first finger touch the fold on the edge of the paper.


- 3. Draw around your hand.
- 4. Cut out your hand. Be careful not to cut through the fold where you've drawn your thumb and finger, but cut out the space in between.
- 5. Open out the paper and you'll see you have two hands with a cut out love heart in the middle.
- 6. Now write the bible verse "Blessed are those who have not seen and yet have believed." John 20:29 somewhere on your hands.
- 7. If you want to add more colour and decoration- go for it!!!
- 8. Now put your believing hands somewhere everyone can see as a reminder that you believe that Jesus rose from the dead.
- 9. If you are really creative, get the whole family to make a pair of believing hands each one a different colour and layer them over each otherbiggest to smallest to make a really special keepsake of Easter 2020.





## Easter Memory Verse

Print out the eggs, colour them in and then cut them out. On the back of each egg write a word from the memory verse "Blessed are those who have not seen and yet have believed." John 20:29 finishing with the bible reference. Muddle the eggs up and see who can put them into the right order. Then turn over one egg at a time until you can say the whole verse.



copyright 2012 www.firstpalette.com



But he said to them, "Unless I see the nail marks in his hands and put my finger where the nails were, and put my hand into his side, I will not believe it." John 20:25

Based on John 20:19-31 (NIV)

TOUCHED




LOCKED

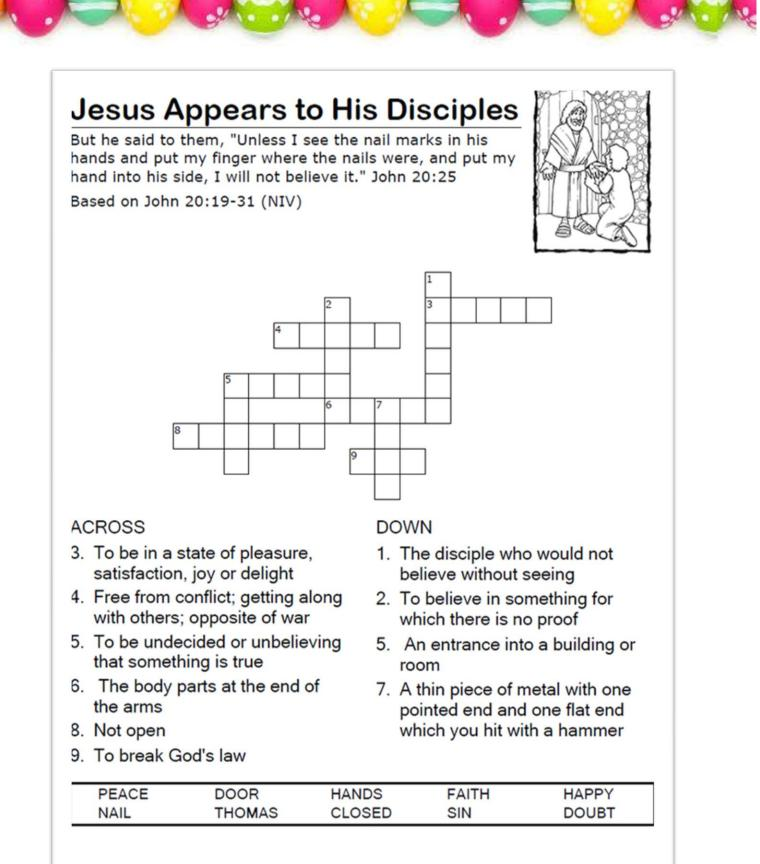
Y	J	М	Ν	Ρ	S	Μ	В	J	D	J	Y	D	J	S
С	Х	Ι	Т	Α	Т	F	М	L	Η	0	Y	W	A	Х
W	Х	R	Κ	Ν	Y	G	Х	Ρ	0	F	0	Μ	Е	D
Х	М	Α	D	V	Y	G	Е	А	Х	С	0	R	Е	Н
R	Х	С	С	J	۷	D	R	L	Х	Н	K	V	S	А
Т	L	L	U	V	Е	D	A	Е	Т	Ν	Е	Е	D	M
т	К	Е	S	н	Е	н	I	R	С	Ι	Ν	S	D	S
0	Х	S	С	W	В	A	S	S	L	0	С	Y	Ν	т
G	R	U	0	L	K	Ν	Ζ	Е	С	L	R	G	D	N
E	0	н	D	Q	Ζ	D	В	Н	J	Ι	I	D	Е	Ρ
Т	S	I	U	J	J	S	A	S	R	S	Ρ	F	Е	Z
н	Ν	т	F	Е	K	D	Ρ	Ι	А	Μ	I	L	В	D
E	Т	W	U	S	Ν	К	D	D	U	L	G	Е	Е	E
R	S	R	Ν	U	K	Ρ	S	Е	S	L	V	н	Ν	S
R	Ρ	т	V	S	V	D	0	U	В	Т	I	Ν	G	В
JESUS TOGETHER MIRACLES SIGNS DOORS LIFE						DOUBTING SHOWED HANDS					RECORDED BELIEVED DISCIPLES			

Convisiont @ Commons & Vide Ins + All Diabte Decomind + unus commons Alide com

SIDE

THOMAS





Convirant @ Sormone / Kide Inc . All righte record . ununu cormone / lide com